

APF283Ra01 100µg

Active Carboxylesterase 3 (CES3)

Organism Species: Rattus norvegicus (Rat)

Instruction manual

FOR RESEARCH USE ONLY
NOT FOR USE IN CLINICAL DIAGNOSTIC PROCEDURES

1st Edition (Apr, 2016)

[PROPERTIES]

Source: Prokaryotic expression.

Host: E. coli

Residues: Pro344~Leu565
Tags: N-terminal His-tag

Purity: >95%

Endotoxin Level: <1.0EU per 1μg (determined by the LAL method). **Buffer Formulation:** PBS, pH7.4, containing 0.01% SKL, 5% Trehalose.

Applications: Cell culture; Activity Assays.

(May be suitable for use in other assays to be determined by the end user.)

Predicted isoelectric point: 6.3

Predicted Molecular Mass: 28.7kDa

Accurate Molecular Mass: 29kDa as determined by SDS-PAGE reducing conditions.

[USAGE]

Reconstitute in 10mM PBS (pH7.4) to a concentration of 0.1-1.0 mg/mL. Do not vortex.

[STORAGE AND STABILITY]

Storage: Avoid repeated freeze/thaw cycles.

Store at 2-8°C for one month.

Aliquot and store at -80°C for 12 months.

Stability Test: The thermal stability is described by the loss rate. The loss rate was determined by accelerated thermal degradation test, that is, incubate the protein at 37°C for 48h, and no obvious degradation and precipitation were observed. The loss rate is less than 5% within the expiration date under appropriate storage condition.

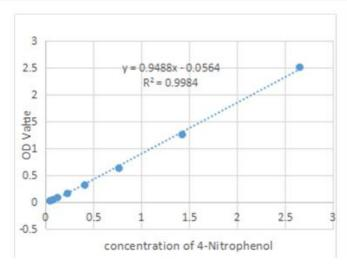
[SEQUENCE]

PYIVGIN KQEFGWIIPT LMGYPLSEGK LDQKTAKSLL WKSYPTLKIS EKMIPVVAEK YFGGTDDPAK RKDLFQDLVA DVMFGVPSVM VSRSHRDAGA PTFMYEFEYR PSFVSAMRPK TVIGDHGDEL FSVFGSPFLK DGASEEETNL SKMVMKYWAN FARNGSPNGG GLPHWPEYDQ KEGYLKIGAS TQAAQRLKDK EVAFWSELRA KEAAEEPSHW KHVEL

[ACTIVITY]

Carboxylesterase 3 (CES3) also known as Liver carboxylesterase 3 is a serine esterase and a member of a large family of carboxylesterases. The protein Involved in the detoxification of xenobiotics and in the activation of ester and amide prodrugs. Hydrolyzes aromatic and aliphatic esters, but has no catalytic activity toward amides or a fatty acyl-CoA ester. Hydrolyzes the methyl ester group of cocaine to form benzoylecgonine. Thus, the recombinant Rat CES3 activity was measured by its ability to hydrolyze 4-Nitrophenyl acetate (4-NPA) to 4-Nitrophenol. The reaction was performed in 50 mM Tris, pH 7.5(Assay Buffer), initiated by addition 50 μ L of various concentrations of CES3 (dilute by Assay Buffer) to 50 μ L of 2 mM Substrate 4-NPA(100 mM stock in Acetone, dilute by deionized water). Incubated at 37°C for 10min, then read at a wavelength of 400 nm.

Cloud-Clone Corp.



4-Nitrophenol (product)mM	OD400nm√
0.019531254	0.045₽
0.03906254	0.076₽
0.078125₽	0.123₽
0.15625₽	0.227₽
0.3125₽	0.409₽
0.625₽	0.766₽
1.25₽	1.426₽
2.5₽	2.653₽

Figure 1. The standard curve of 4-Nitrophenol

One unit of enzyme activity is defined as the 1µg of enzyme required to convert 1pmol of 4-Nitrophenyl acetate to 4-Nitrophenol in 1min at 37°C. The specific activity of recombinant Rat CES3 is 1200 pmol/min/µg.

$$Specific Activity (pmol/min/\mu g) = \frac{\Delta OD * F}{T * N}$$

 \triangle OD=Adjusted for Substrate Blank

F=Conversion Factor(convert from standard curve of 4-Nitrophenol)

T= Time

N=Amount of enzyme

[IDENTIFICATION]

Cloud-Clone Corp.

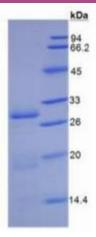


Figure 2. SDS-PAGE

Sample: Active recombinant CES3, Rat




Figure 3. Western Blot

Sample: Recombinant CES3, Rat;

Antibody: Rabbit Anti- Pig TNFa Ab (PAF283Ra01)

[IMPORTANT NOTE]

The kit is designed for research use only, we will not be responsible for any issue if the kit was used in clinical diagnostic or any other procedures.