CPA946Ra11 100µg BSA Conjugated Amyloid Beta Peptide 1-42 (Ab1-42) Organism Species: Rattus norvegicus (Rat) Instruction manual

FOR IN VITRO USE AND RESEARCH USE ONLY NOT FOR USE IN CLINICAL DIAGNOSTIC PROCEDURES

Coud-Clone Corp.

11th Edition (Revised in May, 2016)

SNKG

[PROPERTIES]

Source: Protein Conjugation Purity: >90% Traits: Freeze-dried powder. Buffer formulation: PBS, pH7.4. Applications: Immunogen; Coating Antigen; Blocking Peptide; ELISA.

[<u>USAGE</u>]

Reconstitute in PBS (pH7.4) to a concentration of 0.1-1.0 mg/mL. Do not vortex.

[STORAGE AND STABILITY]

Storage: Avoid repeated freeze/thaw cycles.

Store at 2-8°C for one month.

Aliquot and store at -80°C for 12 months.

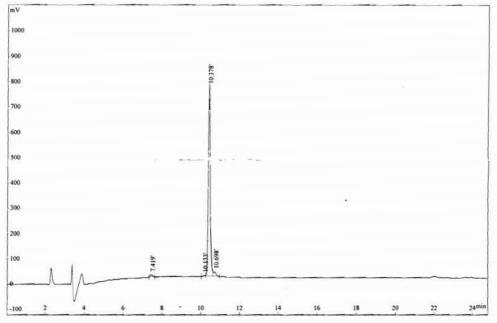
Stability Test: The thermal stability is described by the loss rate. The loss rate was determined by accelerated thermal degradation test, that is, incubate the protein at 37°C for 48h, and no obvious degradation and precipitation were observed. The loss rate is less than 5% within the expiration date under appropriate storage condition.

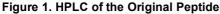
[<u>SEQUENCE</u>]

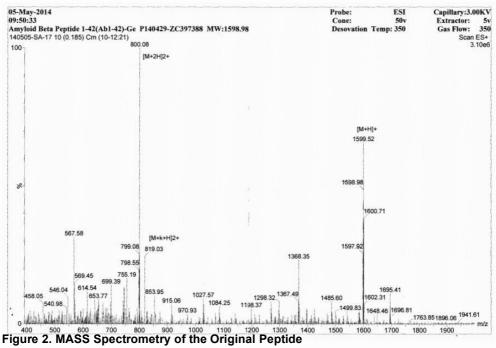
AIIGLMVGGV VIA

Coud-Clone Corp.

[IDENTIFICATION]







1304 Langham Creek Dr. Salle 226, Houston, TX 77054, USA | 001-888-960-7402 | www.cloud-cloue.us | multic cloue.us Expurt Processing Zone, Wuhan, Hubei 430056, PRC | 0086-300-880-0687 | www.cloud-clone.com | mailu-cloue.com