CPA443Ge11 50µg BSA Conjugated Dihydrotestosterone (DHT) Instruction manual

FOR IN VITRO USE AND RESEARCH USE ONLY NOT FOR USE IN CLINICAL DIAGNOSTIC PROCEDURES

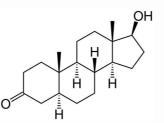
11th Edition (Revised in May, 2016)

[PROPERTIES]

Source: Protein Conjugation

Original Chemical Formula: C₁₉H₃₀O₂

🗂 Cloud-Clone Corp.



Original Structure:

Original Mol. Mass: 290.4Da

Purity: >90%

Traits: Freeze-dried powder.

Buffer Formulation: PBS, pH7.4, containing 0.01% SKL, 1mM DTT, 5%

Trehalose and Proclin300.

Applications: Immunogen; Coating Antigen; ELISA; SDS-PAGE.

[<u>USAGE</u>]

Reconstitute in PBS (pH7.4) to a concentration of 0.1-1.0 mg/mL. Do not vortex.

[STORAGE AND STABILITY]

Storage: Avoid repeated freeze/thaw cycles.

Store at 2-8°C for one month.

Aliquot and store at -80°C for 12 months.

Coud-Clone Corp.

Stability Test: The thermal stability is described by the loss rate. The loss rate was determined by accelerated thermal degradation test, that is, incubate the protein at 37°C for 48h, and no obvious degradation and precipitation were observed. The loss rate is less than 5% within the expiration date under appropriate storage condition.

[IDENTIFICATION]




Figure 1. SDS-PAGE

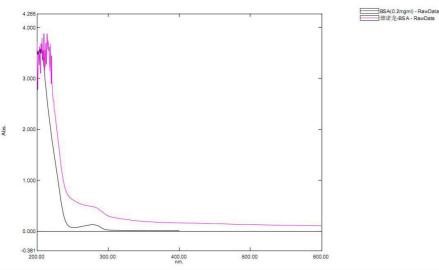


Figure2. UV-spectrum

1304 Langham Creek Dr. Suite 226, Huushin, TX 77084, USA | 001-888-960-7402 | www.cloud-chue.us | mail@cloud-clone.as Expurt Processing Zone, Wuhan, Hubei 430056, PRC | 0086-000-880-0687 | www.cloud-clone.com | mail@cloud-clone.com